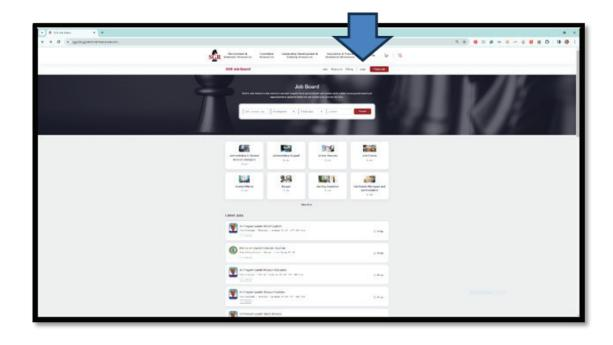
# SGR JOB BOARD INSTRUCTIONS

**HOW TO POST YOUR JOB** 

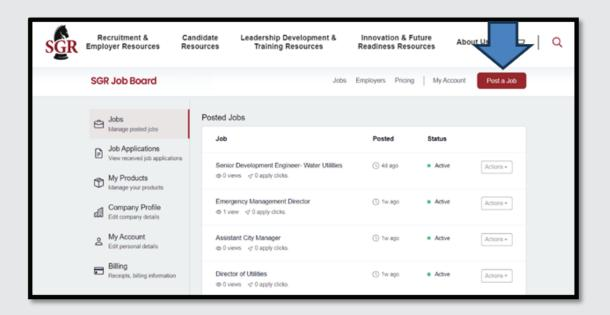
### STEP 1

- Go to the <u>SGR Job Board</u> homepage
- Click on the "Log In" button.



## STEP 2

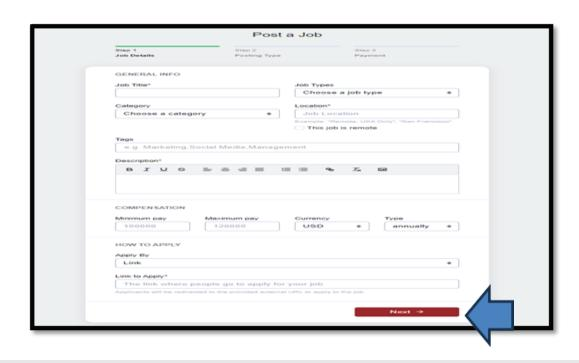
 After logging in, navigate to your dashboard and select "Post a Job."





# STEP 3

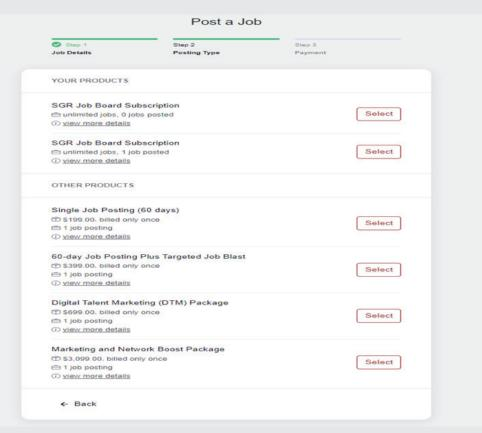
 Enter all "General Info" for the job posting and select "Next."



## STEP 4

 Choose the product you wish to select from either the "Your Products" or "Other Products" categories

Products listed under "Your Products" are those you have already purchased. "Other Products" encompasses items that are currently available for you to purchase.





# STEP 5

For Job Blast and/or Digital Talent Marketing (DTM) Purchases:

- Upload your organization's logo & 2-3 photos to be used to create your marketing graphic here: <a href="https://sgr.pub/3VYoSu4">https://sgr.pub/3VYoSu4</a>
   (for job blasts only a logo needs to be uploaded)
- PLEASE NAME EACH GRAPHIC WITH YOUR ORGANIZATION'S NAME BEFORE UPLOADING
- If you do not have a logo and/or photos then we will use publicly available images from websites and social media sites or stock images to create the graphic.